Environmental Sector Monthly

Environmental Sector

Environmental Sector

Monthly Insights: Positive surprise from the official 13th FYP on MWT and WWT sectors



- ❖ 13th FYP on MWT and WWT should boost >Rmb800bn investment
- Further implementation set up for soil pollution treatment
- Sector view: Start to focus on counters with potential high earnings growth in FY16
- Official 13th FYPs on WWT and MWT to bring Rmb816bn new investment: The 13th FYPs for both wastewater treatment (WWT) and municipal waste treatment (MWT) were announced on 23rd Jan. Capex for both 13th FYPs totaled Rmb816bn. In our view, WWT operators could potentially benefit from the revision of tariff as technical upgrade is estimated to be one of the key investments during the 13th FYP period. It is estimated that 42.2mt/day (~18% of the 2015-end total WWT capacity) will need to complete technical upgrade during the period. On the other hand, we expect WTE operators to continue competing for new projects, given the revised-up incineration capacity target by 2020 and accelerating development in WTE projects, especially in regions with relatively high growth (e.g. Guangdong, Anhui, Sichuan, etc).
- New framework set up by MEP for soil remediation: The MEP issued Administrative Measures for Soil Environment of Polluted Land Pieces ("Document"), which will be effective on July 2017. The Document has clarified: (i) the types of pollution and definition of polluted land piece; (ii) the responsible parties for soil pollution; (iii) survey and risk management on soil pollution; (iv) treatment and remediation; and (v) supervision and management. Following the announcement of Action Plan on Soil Pollution Control and Prevention, the Document provides the framework for soil pollution remediation and management. This could help speed up the treatment of soil pollution at the local government level, in our view.
- Company updates: Yunnan Water set up a new JV for solid waste treatment. Canvest signed a new strategic agreement to explore new business opportunities in Guangdong Province.
- Start focusing on counters with potential high FY16 earnings growth: The HK environmental sector advanced 3% MoM in Jan 2017, following the rebound of the general market. BEWG (371.HK; Buy), our top pick last month, surged 6.2% MoM. China Everbright (257.HK; NR) also surged 8.2% MoM, supported by the upbeat investment amount and overall planning of the 13th FYP on municipal waste treatment. Meanwhile, Beijing Origin Water (300070.CH; NR) declined 11.3% MoM as its FY16 earnings estimate announced by the company was slightly lower than expected. Looking forward, the results season for FY16 will start soon. Within the HK environmental sector, we suggest that investors start paying attention to counters likely to report high earnings growth in FY16. For instance, we estimate Canvest (1381.HK; Buy) to register 45% YoY net profit growth for FY16, mainly driven by construction revenue from new projects during 2H16. Yunnan Water (6839.HK; Buy) is another counter with high earnings growth in FY16. We estimate the counter to register 37% YoY growth in net profit, given the consistent contribution from both operational and construction revenues from new projects.

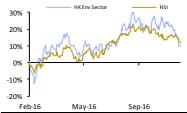


Sector Valuation (HK)

	(X)
FY16E avg P/E	14.8
FY17E avg P/E	11.7
FY16E avg P/B	2.1
FY17E avg P/B	1.8

Source: Bloomberg, BOCOM Int'l

1 - Year HK Sector Performance



Source: Bloomberg, BOCOM Int'l

1 - Year A-share Sector Performance



Source: Bloomberg, BOCOM Int'l

Wallace Cheng Wallace.cheng@bocomgroup.com Tel: (852) 3766 1810



Key Updates on Policy and Industries

Official 13th FYPs on WWT and MWT to bring Rmb816bn new investment: The 13th FYPs for both wastewater treatment (WWT) and municipal waste treatment (MWT) were announced on 23rd Jan. Capex for both 13th FYPs totaled Rmb816bn. Compared with the previous consultation drafts, we found that: (1) both target capex and incineration capacity were revised up by 30.9% and 13.6% in the official MWT 13th FYP, respectively; and (2) the 2020- end WWT capacity was lifted by 9.1% to 267.66mt/day, while the overall capex was lowered by 3.2% in the official WWT 13th FYP.

(Source: http://www.gov.cn/zhengce/content/2016-12/05/content 5143290.htm)

Our comments: In our view, WWT operators could potentially benefit from the revision of tariff as technical upgrade is estimated to be one of the key investments during the 13th FYP period. It is estimated that 42.2mt/day (~18% of the 2015-end total WWT capacity) will need to complete technical upgrade during the period. On the other hand, we expect WTE operators to continue competing for new projects, given the revised-up incineration capacity target by 2020 and accelerating development in WTE projects, especially in regions with relatively high growth (e.g. Guangdong, Anhui, Sichuan, etc).

New framework set up by MEP for soil remediation: The MEP issued Administrative Measures for Soil Environment of Polluted Land Pieces ("Document"), which will be effective on July 2017. The Document has clarified: (i) the types of pollution and definition of polluted land piece; (ii) the responsible parties for soil pollution; (iii) survey and risk management on soil pollution; (iv) treatment and remediation; and (v) supervision and management.

(Source: http://www.mep.gov.cn/gkml/hbb/bl/201701/t20170118 394953.htm)

Our comments: Following the announcement of Action Plan on Soil Pollution Control and Prevention, the Document provides the framework for soil pollution remediation and management. This could help speed up the treatment of soil pollution at the local government level, in our view.

Figure 1: Other important news on the industry and policies

Event	mary		Source
MoF announced managing methods for PPP information platform	The document gave guidelines on disc on PPP projects released in the central	osure timing and the content required to be disclosed zed database.	http://jrs.mof.gov.cn/zhengwuxinx i/zhengcefabu/201701/t20170124 _2526998.html
President Xi reiterated the importance of ecological environment of Yangtze River	President Xi stated local governmen Yangtze River region over developmen	ts should prioritize environmental protection in the plan.	http://www.h2o-china.com/news/ 252981.html

Source: Various sources, BOCOM Int'l



Company news and updates

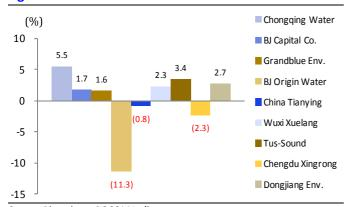
- BEWG (371.HK; Buy) BEWG has just announced the disposal of its entire stake (60%) in its Dalian subsidiary Bei Kong (Dalian) Investment Company at Rmb1.5bn. The purchaser of the 60% stake, Mr. Wu Lizhong, was originally the minority shareholder of the Dalian subsidiary. Upon the completion of the disposal, BEWG is expected to record a gain of HK\$7.8m before tax. BEWG indicated that the disposal was mainly due to: (1) corporate restructuring after BEWG has established its own business platform in Northeastern China; and (2) realizing its investment in the subsidiary at a fair value and using the proceeds for development of core businesses. We view the disposal as positive to BEWG, given the net proceeds could help further lower BEWG's net gearing in 2017E. Maintain Buy on BEWG.
- Yunnan Water (6839.HK; Buy) YNW formed a JV with Yunnan Sidu Investment Management to invest in solid waste treatment. YNW will inject Rmb375m for its 75% stake in the JV. Meanwhile, the company plans to issue Rmb1.8bn of corporate green bonds in the domestic market. The net proceeds would be used for the current capex plan, new acquisitions and refinancing of bank loans.
- Canvest (1381.HK; Buy) Canvest announced a strategic cooperation agreement with (i) BOC & UTRUST Private Equity Fund Management; and (ii) Guangdong Finance Investment. UTRUST is a financial holding group under Guangdong local government. According to the agreement, the two parties will help Canvest to: (1) expand business and acquire new projects, as well as obtain new WTE projects in Guangdong Province; (2) coordinate relevant policy funds (e.g. PPP fund); and (3) establish a joint industrial fund for clean environment projects, which could support Canvest's technical upgrade and business development. In our view, this new arrangement could bring in more positives to Canvest: (1) With the support from the strategic partners, Canvest should be able to source more new WTE projects in Guangdong, thus strengthening its market position in the WTE industry of the region; and (2) The agreement should be viewed as a vote of confidence from Guangdong government, who seeks a quality partner with good track record in execution of environmental projects. We believe there could be more re-rating potential to Canvest if the company could monetize on the agreement, i.e. to have more new project wins or form the investment fund.



Sector performance and outlook

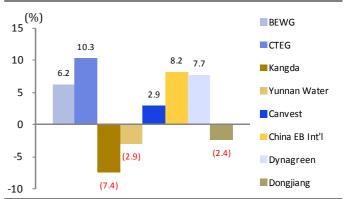
- Slight rebound in Jan: The HK environmental sector advanced 3% MoM in Jan 2017, following the rebound of the general market. BEWG (371.HK; Buy), our top pick last month, surged 6.2% MoM. China Everbright (257.HK; NR) also surged 8.2% MoM, supported by the upbeat investment amount and overall planning of the 13th FYP on municipal waste treatment. Meanwhile, Beijing Origin Water (300070.CH; NR) declined 11.3% MoM as its FY16 earnings estimate announced by the company was slightly lower than expected.
- Suggest focusing on YNW and Canvest before results announcement: Looking forward, the results season for FY16 will start soon. Within the HK environmental sector, we suggest that investors start paying attention to counters with potential high earnings growth in FY16. For instance, we estimate Canvest (1381.HK; Buy) to register 45% YoY net profit growth for FY16, mainly driven by construction revenue from new projects during 2H16. Yunnan Water (6839.HK; Buy) is another counter with high earnings growth in FY16. We estimate the counter to register 37% YoY growth in net profit, given the consistent contribution from both operational and construction revenues from new projects.

Figure 2: Performance of A-share listed co. in Jan 17



Source: Bloomberg, BOCOM Int'l

Figure 3: Performance of HK listed co. in Jan 17



Source: Bloomberg, BOCOM Int'l



Figure 4: Valuation summary

Company	Stock	Rating	TP	CP	Reporting	EF	PS	EPS Co	nsensus	P/E	Ē	P/E	3	Yield
name	ticker				Currency	FY16E	FY17E	FY16E	FY17E	FY16E	FY17E	FY16E	FY17E	FY16E
										(x)	(x)	(x)	(x)	(%)
HK shares			(HK\$)	(HK\$)										
BEWG	371.HK	Buy	7.50	5.45	HKD	0.355	0.440	0.351	0.434	15.4	12.4	2.6	2.3	2.2
CTEG	1363.HK	Buy	2.05	1.71	RMB	0.110	0.130	0.111	0.135	13.7	11.6	2.6	2.2	1.3
Kangda	6136.HK	Neutral	1.85	1.88	RMB	0.159	0.212	0.168	0.220	10.4	7.8	1.0	0.9	1.2
YN Water	6839.HK	Buy	6.35	3.96	RMB	0.328	0.411	0.328	0.446	10.7	8.5	1.0	0.9	4.0
Canvest	1381.HK	Buy	4.85	3.86	HKD	0.198	0.270	0.188	0.251	19.5	14.3	2.8	2.4	0.8
China EB	257.HK	N/A	N/A	9.47	HKD	N/A	N/A	0.581	0.727	16.3	13.0	2.2	2.0	2.2
Dynagreen	1330.HK	N/A	N/A	3.60	RMB	N/A	N/A	0.302	0.396	10.5	8.0	1.2	1.1	1.4
Dongjiang	895.HK	N/A	N/A	13.18	RMB	N/A	N/A	0.540	0.634	21.5	18.3	3.2	2.3	0.7
Average										14.8	11.7	2.1	1.8	1.7
A-shares			(Rmb)	(Rmb)										
Chongqing Water	601158 CH	N/A	N/A	7.84	RMB	N/A	N/A	0.323	0.325	24.3	24.1	2.6	2.5	3.4
BJ Capital Co.	600008 CH	N/A	N/A	4.18	RMB	N/A	N/A	0.137	0.159	30.5	26.3	1.8	1.8	2.2
Grandblue Env.	600323 CH	N/A	N/A	14.59	RMB	N/A	N/A	0.698	0.852	20.9	17.1	2.3	2.1	1.0
BJ Origin Water	300070 CH	N/A	N/A	15.54	RMB	N/A	N/A	0.669	0.925	23.2	16.8	3.0	2.6	0.5
China Tianying	000035 CH	N/A	N/A	7.30	RMB	N/A	N/A	0.234	0.302	31.2	24.2	3.1	3.2	0.0
Wuxi Xuelang	300385 CH	N/A	N/A	37.71	RMB	N/A	N/A	0.731	1.004	51.6	37.6	5.1	2.6	0.3
Tus-Sound	000826 CH	N/A	N/A	34.11	RMB	N/A	N/A	1.312	1.639	26.0	20.8	4.0	5.1	0.5
Chengdu Xingrong	000598 CH	N/A	N/A	5.63	RMB	N/A	N/A	0.297	0.330	19.0	17.1	1.9	3.0	0.7
Dongjiang Env.	002672 CH	N/A	N/A	18.08	RMB	N/A	N/A	0.614	0.619	46.4	29.2	4.9	1.7	0.6
Average										30.3	23.7	3.2	2.7	1.1

Source: Bloomberg, BOCOM Int'l estimates for covered stocks



BOCOM International

Unit 1701, 17/F, Low Block, Grand Millennium Plaza, 181 Queen's Road Central, Hong Kong

Main: + 852 2297 9888 Fax: + 852 2766 3183 <u>www.bocomgroup.com</u>

Rating System

Company Rating

Buy: Expect more than 20% upside in 12 months

LT Buy: Expect more than 20% upside but longer than 12 months

Neutral: Expect low volatility

Sell: Expect more than 20% downside in 12 months

Sector Rating

Outperform ("OP"): Expect more than 10% upside in 12 months

Market perform ("MP"): Expect low volatility

Underperform ("UP"): Expect more than 10% downside in 12 months

Research Team

Head of Research		@bocomgroup.com	Head of Research/ Strategy	/	@bocomgroup.com
Raymond CHENG, CFA, C	PA, CA (852) 3766 1818	raymond.cheng	Hao HONG, CFA	(852) 3766 1802	hao.hong
Banks/ Non-Bank Fi	inancials		Strategy		
Shanshan LI, CFA	(86) 10 8800 9788 - 8058	lishanshan	Karen TAN	(852) 3766 1825	karen.tan
Li WAN, CFA, FRM	(86) 10 8800 9788 - 8051	wanli	Grace HUA, CFA	(852) 3766 1837	Grace.hua
Hannah HAN	(852) 3766 1858	hannah.han			
Jennifer ZHANG	(852) 3766 1850	yufan.zhang			
Consumer			Property		
Summer WANG, CFA	(852) 3766 1808	summer.wang	Alfred LAU, CFA, FRM	(852) 3766 1807	alfred.lau
Oliver LIU	(852) 3766 1835	oliver.liu	Philip TSE, CFA, FRM	(852) 3766 1815	philip.tse
			Carmen WONG	(852) 3766 1830	carmen.wong
Environmental Serv	ices		Renewable Energy		
Wallace CHENG	(852) 3766 1810	wallace.cheng	Louis SUN	(86) 21 6065 3606	louis.sun
Gaming & Leisure			Technology		
Alfred LAU, CFA, FRM	(852) 3766 1807	alfred.lau	Chris YIM	(852) 3766 1803	christopher.yim
Healthcare			Transportation & Industria	ls	
David LI	(852) 3766 1811	david.li	Geoffrey CHENG, CFA	(852) 3766 1809	geoffrey.cheng
			Fay ZHOU	(852) 3766 1816	fay.zhou
Internet			Automobile & Defense		
Yuan MA, PhD	(86) 10 8800 9788 - 8039	yuan.ma	Angus CHAN	(852) 3766 1805	angus.chan
Connie GU, CPA	(86) 10 8800 9788 - 8045	conniegu		•	-
Mengqi SUN	(86) 10 8800 9788 - 8048	mengqi.sun			



Analyst Certification

The authors of this report, hereby declare that: (i) all of the views expressed in this report accurately reflect their personal views about any and all of the subject securities or issuers; and (ii) no part of any of their compensation was, is, or will be directly or indirectly related to the specific recommendations or views expressed in this report; (iii) no insider information/ non-public price-sensitive information in relation to the subject securities or issuers which may influence the recommendations were being received by the authors.

The authors of this report further confirm that (i) neither they nor their respective associates (as defined in the Code of Conduct issued by the Hong Kong Securities and Futures Commission) have dealt in or traded in the stock(s) covered in this research report within 30 calendar days prior to the date of issue of the report; (ii)) neither they nor their respective associates serve as an officer of any of the Hong Kong listed companies covered in this report; and (iii) neither they nor their respective associates have any financial interests in the stock(s) covered in this report except for one coverage analyst who is holding shares of Shimao Property Holdings Limited.

Disclosure of relevant business relationships

BOCOM International Securities Limited, and/or its associated companies, has investment banking relationship with Bank of Communications, China Huinong Capital Group Limited, Guolian Securities Co. Ltd., Bank of Zhengzhou Co. Ltd., Human Health Holdings Limited, COFCO Meat Holdings Limited, Hebei Yichen Industrial Group Corporation Limited, China Aircraft Leasing Group Holdings Limited, Orient Securities Company Limited, Wuxi Construction and Development Investment Co.China Development Bank Financial Leasing Co., Ltd, Phoenix Healthcare Group, Co. Ltd, Everbright Securities Company Limited, China First Capital Group Limited, Jiayuan International Group Limited, Luzhou Xinglu Water (Group) Co., Ltd., Postal Savings Bank of China Co., Ltd., China Merchants Securities Co., Limited, Shandong International Trust Co., Ltd, Guangdong Kanghua Healthcare Co., Ltd CSC Financial Co., Ltd and BOCOM International Holdings Company Limited within the preceding 12 months.

BOCOM International Global Investment Limited currently holds more than 1% of the equity securities of Orient Securities Company Limited.

BOCOM International Global Investment Limited currently holds more than 1% of the equity securities of Everbright Securities Company Limited.

Disclaimer

By accepting this report (which includes any attachment hereto), the recipient hereof represents and warrants that he is entitled to receive such report in accordance with the restrictions set forth below and agrees to be bound by the limitations contained herein. Any failure to comply with these limitations may constitute a violation of law.

This report is strictly confidential and is for private circulation only to clients of BOCOM International Securities Ltd. This report is being supplied to you strictly on the basis that it will remain confidential. No part of this report may be (i) copied, photocopied, duplicated, stored or reproduced in any form by any means or (ii) redistributed or passed on, directly or indirectly, to any other person in whole or in part, for any purpose without the prior written consent of BOCOM International Securities Ltd.

BOCOM International Securities Ltd, its affiliates and related companies, their directors, associates, connected parties and/or employees may own or have positions in securities of the company(ies) covered in this report or any securities related thereto and may from time to time add to or dispose of, or may be interested in, any such securities. Further, BOCOM International Securities Ltd, its affiliates and its related companies may do and seek to do business with the company(ies) covered in this report and may from time to time act as market maker or have assumed an underwriting commitment in securities of such company(ies), may sell them to or buy them from customers on a principal basis and may also perform or seek to perform investment banking, advisory, underwriting, financing or other services for or relating to such company(ies) as well as solicit such investment, advisory, financing or other services from any entity mentioned in this report. In reviewing this report, an investor should be aware that any or all of the foregoing, among other things, may give rise to real or potential conflicts of interest.

The information contained in this report is prepared from data and sources believed to be correct and reliable at the time of issue of this report. This report does not purport to contain all the information that a prospective investor may require and may be subject to late delivery, interruption and interception. BOCOM International Securities Ltd does not make any guarantee, representation or warranty, express or implied, as to the adequacy, accuracy, completeness, reliability or fairness of any such information and opinion contained in this report and accordingly, neither BOCOM International Securities Ltd nor any of its affiliates nor its related persons shall be liable in any manner whatsoever for any consequences (including but not limited to any direct, indirect or consequential losses, loss of profits and damages) of any reliance thereon or usage thereof.

This report is general in nature and has been prepared for information purposes only. It is intended for circulation amongst BOCOM International Securities Ltd's clients generally and does not have regard to the specific investment objectives, financial situation and the particular needs of any specific person who may receive this report. The information and opinions in this report are not and should not be construed or considered as an offer, recommendation or solicitation to buy or sell the subject securities, related investments or other financial instruments thereof.

The views, recommendations, advice and opinions in this report may not necessarily reflect those of BOCOM International Securities Ltd or any of its affiliates, and are subject to change without notice. BOCOM International Securities Ltd has no obligation to update its opinion or the information in this report.

Investors are advised to make their own independent evaluation of the information contained in this research report, consider their own individual investment objectives, financial situation and particular needs and consult their own professional and financial advisers as to the legal, business, financial, tax and other aspects before participating in any transaction in respect of the securities of company(ies) covered in this report. The securities of such company(ies) may not be eligible for sale in all jurisdictions or to all categories of investors.

This report is not directed to, or intended for distribution to or use by, any person or entity who is a citizen or resident of or located in any locality, state, country or other jurisdiction where such distribution, publication, availability or use would be contrary to any law, regulation, rule or other registration or licensing requirement.

BOCOM International Securities Ltd is a wholly owned subsidiary of Bank of Communications Co Ltd.